WEBINAR - 05.09.2018

PRODUCT UPDATE

The latest updates to the Mono Platform



TODAY'S PRESENTERS

PRODUCT UPDATE

Our team is looking forward to giving you an update on the Mono Platform.



Line Juliussen

Marketing Project

Manager



Anders Dehn
Product Manager

AGENDA

We've prepared a quick update to keep you up-to-speed.

- LATEST RELEASES
- WHAT'S IN THE PIPELINE
- Q&A

LATEST RELEASES

We've recently made the following features and functionality available:

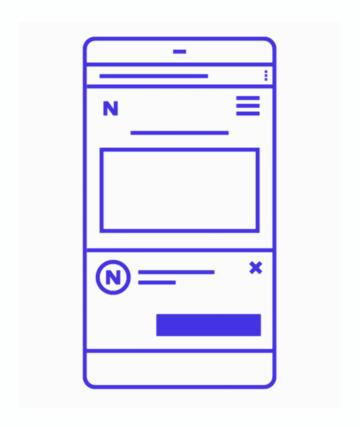
- Progressive web apps (PWA)
- Revoke cookie consent option
- Invisible spam protection



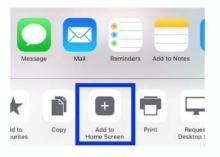
PROGRESSIVE WEB APPS (PWA)

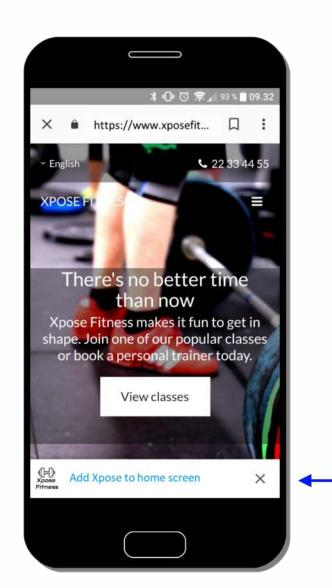
Stability and usability matters, especially on the mobile web.

- PWA delivers a smooth user experience with fast response times
- Feels like an app on a device
- Key features
 - Access website offline
 - "Add to Home Screen" prompt
 - Customizable icon and splash
- Technical essence: a local cache of the site
- Live demo in Feature Insights Tutorial on Mono Academy!



- Visitor accesses website from mobile browser
- Visitor is prompted to add to home screen or does so manually





3) The "app" appears on the user's home screen with the name, logo and background color defined in the Editor

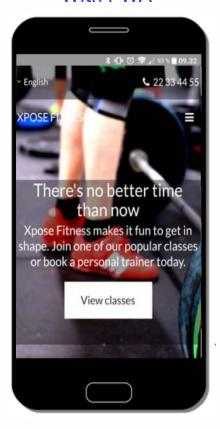


4) After clicking the icon, the splash screen appears while the app loads.

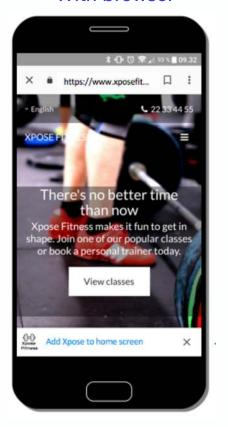


5) The user is able to browse the app in full screen, without a browser interface.

With PWA



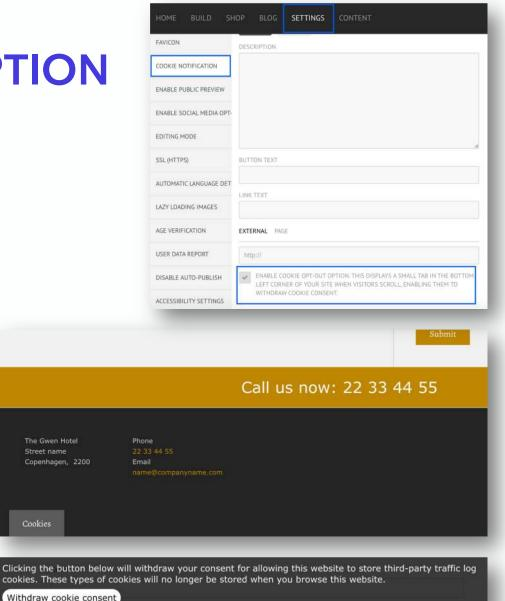
With browser



REVOKE COOKIE CONSENT OPTION

Now site visitors can easily revoke their consent

- Enable the setting from the cookie notification settings
- A small tab titled "Cookies" will then appear at the bottom-left corner of the website
- Visitors can revoke their cookie consent by clicking the tab

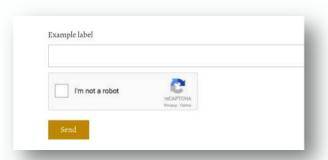


The Gwen Hotel

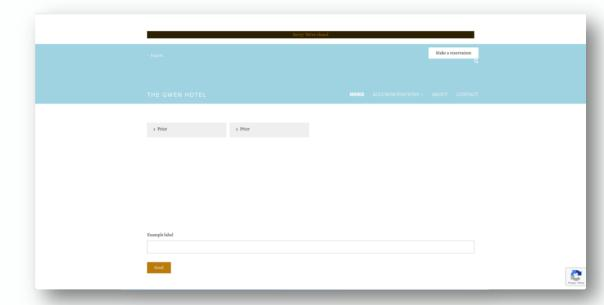
Cookies

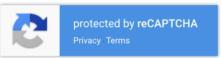
INVISIBLE SPAM PROTECTION

Avoid spam while maintaining a good looking design



- Enable invisible spam protection on forms and blog comments
- The site visitor submitting a form is only shown the visible captca if the browser suspects the user of being a robot
- Small sticker on your website with link to privacy and terms





IN THE PIPELINE

- IMPROVED INTERFACE
 - Quick Creator
 - User on-boarding
 - Dashboard
 - Pages and rows

IMPROVED INTERFACE - DIFM AND DIY

The flexible Mono Platform covers everything from DIY to DIFM

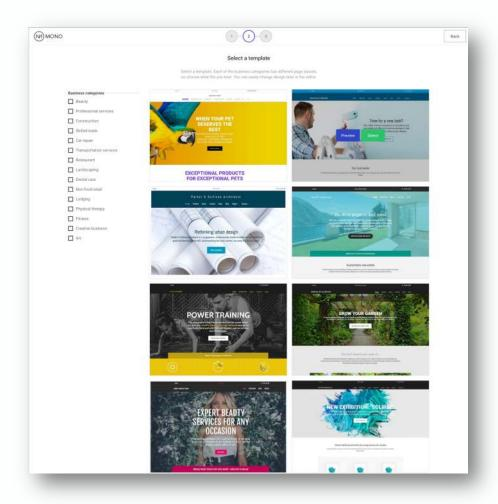
- The improved editor interface is being optimized for the DIFM use case but also the DIY Scenario:
 - Quick creator DIY site creation wizard
 - User on-boarding Getting users up to speed
 - Dashboard Providing a quick overview
 - Pages and rows Easy website customization

Rollout will begin in December

QUICK CREATOR

The site creation wizard delivers the website almost done

- Customizable signup flow
 - Custom steps and standard steps
- Standard steps:
 - 1) Automatic data feed into the template
 - 2) Template selection and preview
 - 3) Template customization







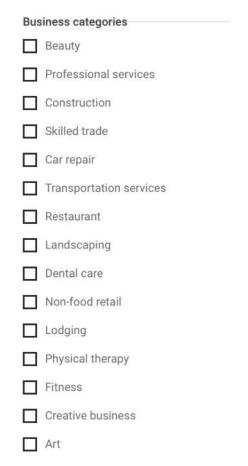
Business information

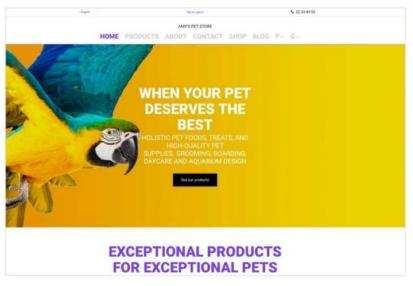
Add your business data. The data and the content will automatically be placed in the right places on your website. You can easily change it in the editor after you have created the website

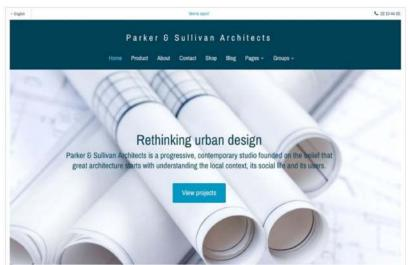
Company name	O	Organisation number	U
E.g. My Bakery		E.g. 1234567	
Street	θ	Zip	0
E.g. Hejrevej 28		E.g. 2400	
City	θ	State	0
E.g. Copenhagen		E.g. Sjaelland	
Country	θ	Country Code	0
E.g. Denmark		E.g. DK	
E-mail address	Θ	Phone number	Θ
E.g. your@email.com		E.g. +4580705689	

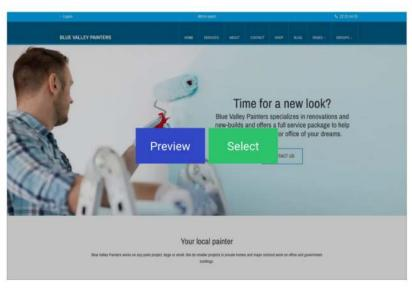
Select a template

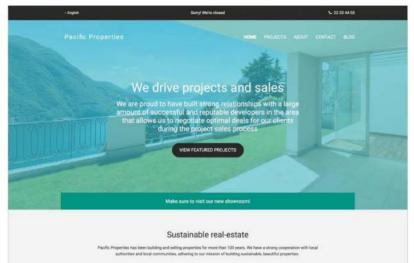
Select a template. Each of the business categories has different page layouts, so choose what fits you best. You can easily change design later in the editor.



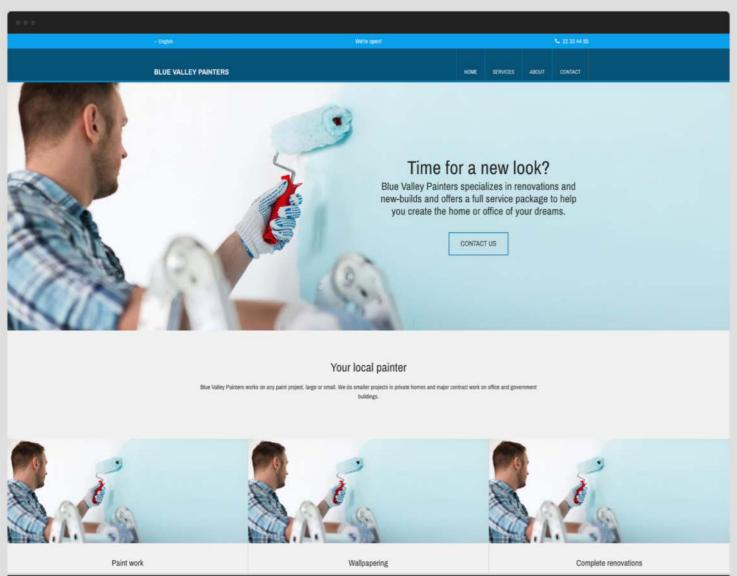


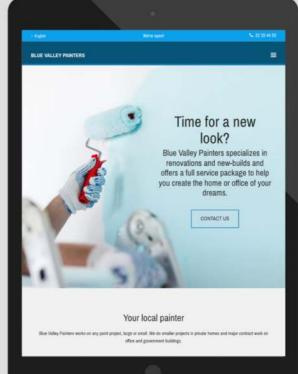




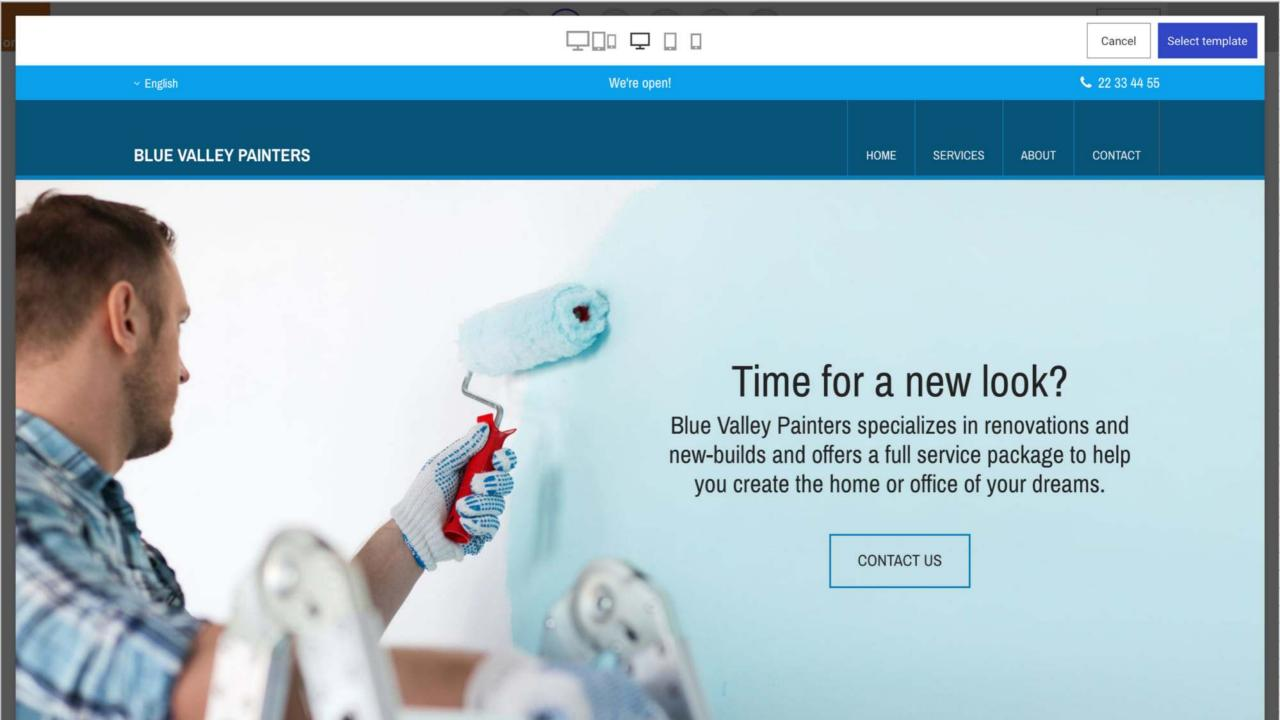




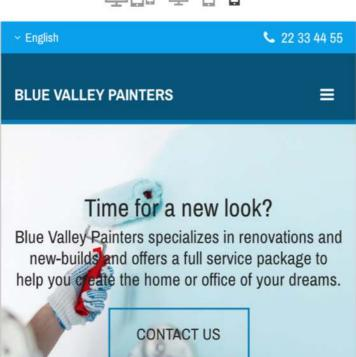












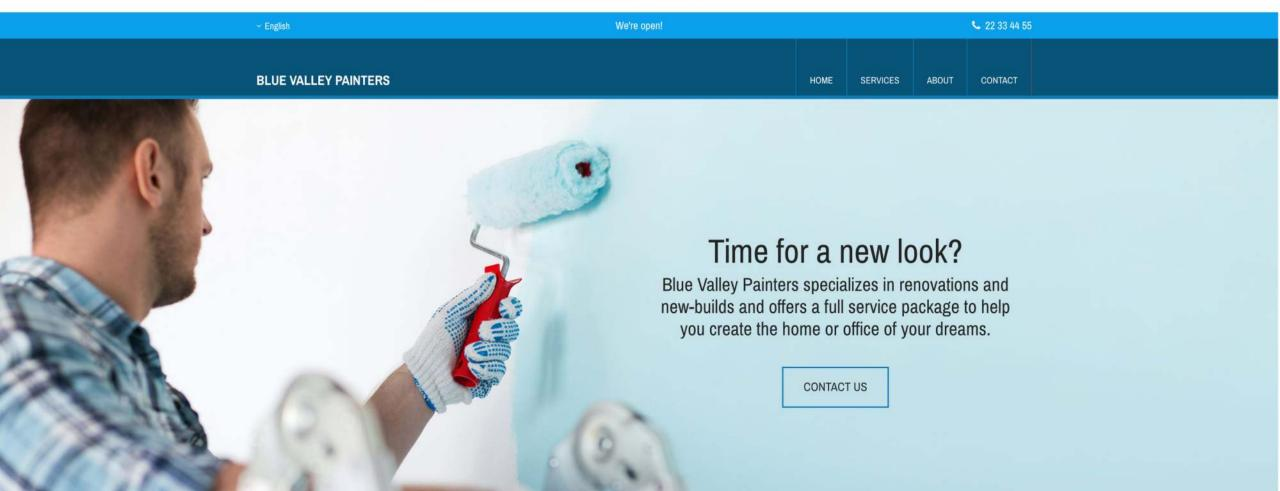
Your local painter

Blue Valley Painters works on any paint project, large or small. We do smaller projects in private homes and major contract work on office and government buildings.

Optional design changes

If you want to apply changes such as a new font and color you can do this now, or choose to do it at an later point





SUCCESSFUL USER ON-BOARDING

Flattening the learning curve for new users

- Getting started overview on Dashboard
- Introduction videos to each area of the application
- Step by step in-tool guides
- Direct search in documentation and display directly in the tool

"One central place to get help and be guided"



Your site is 25% completed



Publish your website

Go live and get customers online

COMPLETED



eCommerce

Set up payment and shipping details (est. 4 minutes)

START NOW

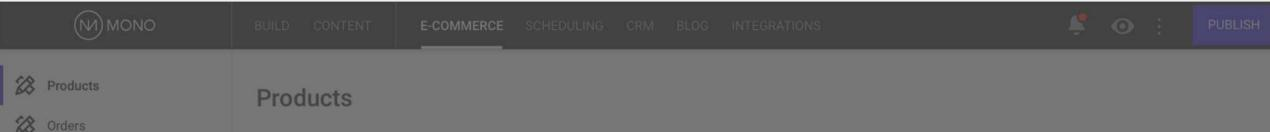


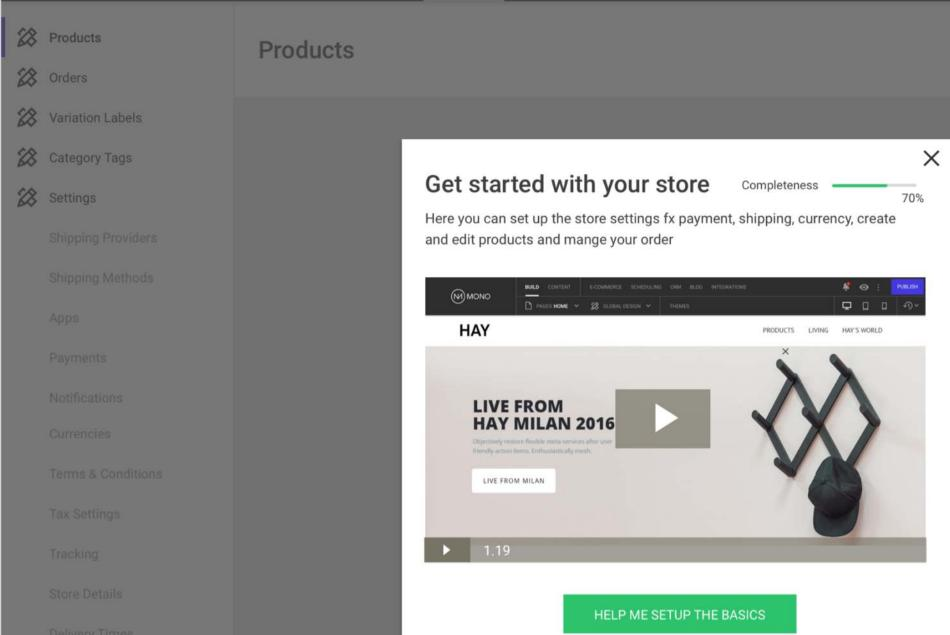
CRM

Collect user data and create campaigns (est. 6 minutes)

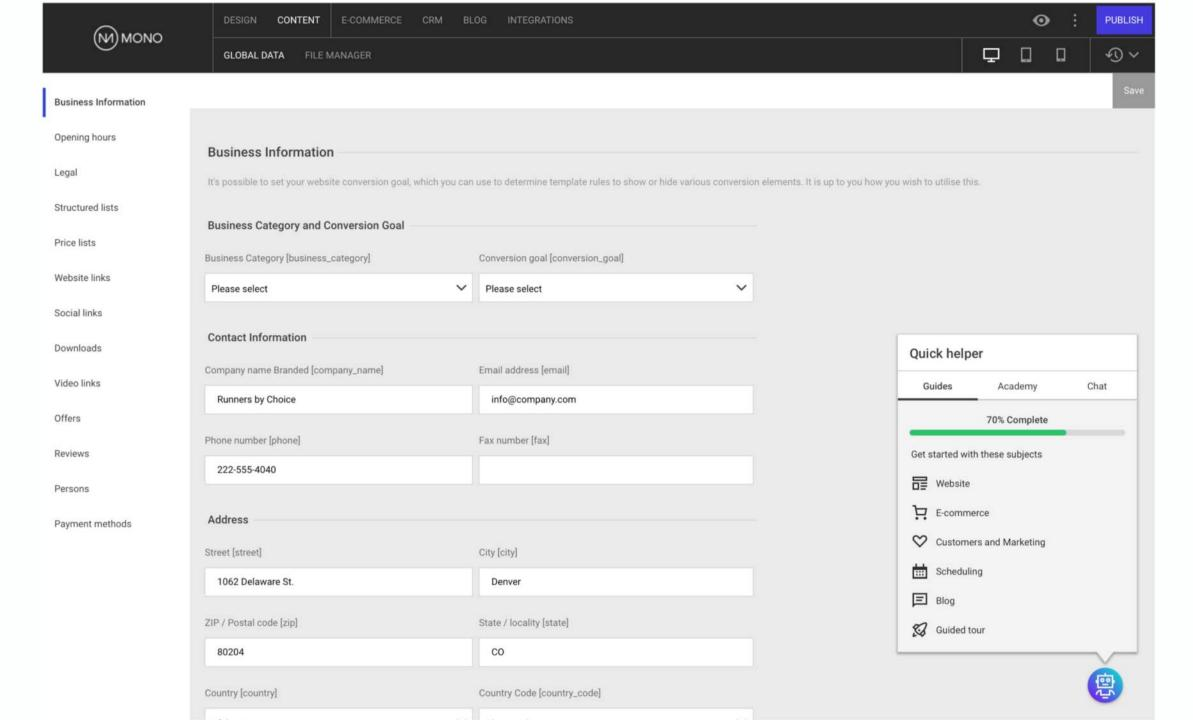
START NOW

Overview SEE STATISTICS





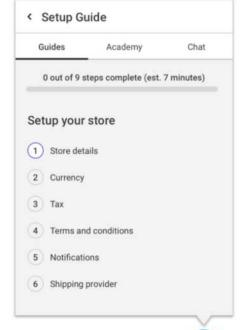
I WILL DO IT MY SELF

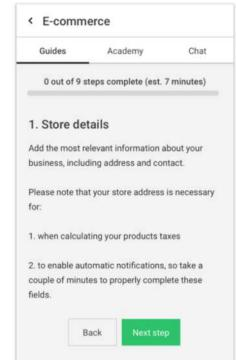


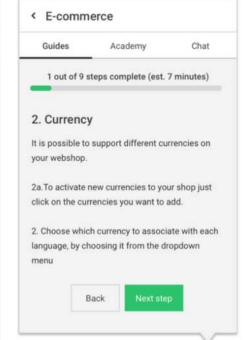
GETTING STARTED GUIDES

Setting up e.g. the e-commerce and learn the primary use of the product

- Easy step-by-step guides
- Progress indicator telling you how far you are
- You are automatically guided to the correct location in the tool throughout the guide
- You can always pick up where you left!







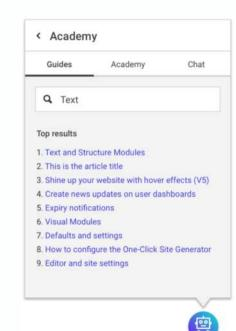


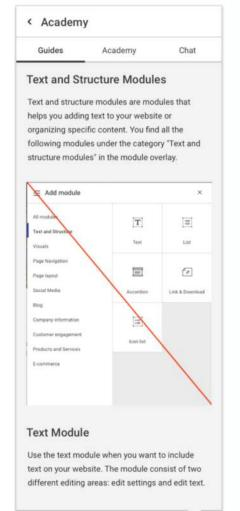


IN-CONTEXT KNOWLEDGE BASE

Search for the solution to your problem when it arises

- Instant and direct access to the knowledge base Mono Academy
- Search for articles and see the result in the tool
- Read articles or watch tutorials without leaving the tool



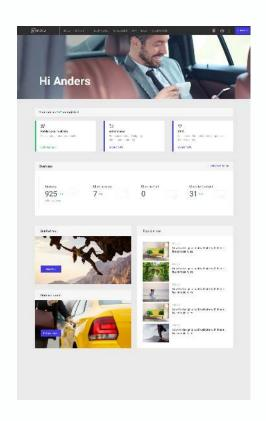


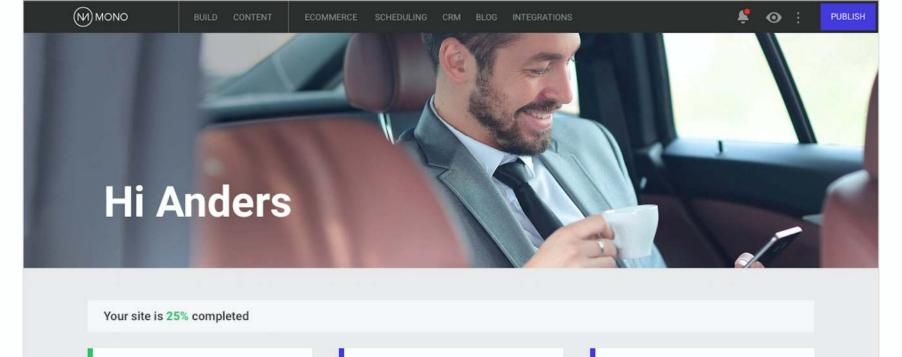


DASHBOARD

Welcoming the user with a quick overview of relevant website statistics

- Notification be reminded about important actions you need to take
- Getting started get to know the tool with helpful guides
- Overview of key statistics how is your business performing?
- Reseller communication widgets upselling channel for resellers







Publish your website

Go live and get customers online

COMPLETED



eCommerce

Set up payment and shipping details (est. 4 minutes)

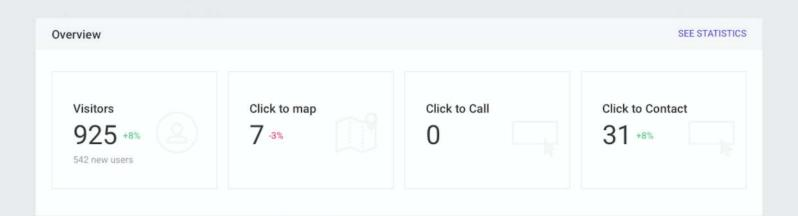
START NOW



CRM

Collect user data and create campaigns (est. 6 minutes)

START NOW



Guided tour



Domain name



Tips & tricks



Design

How to design a cool website with these five simple rules



Design

How to design a cool website with these five simple rules



Design

How to design a cool website with these five simple rules



Design

How to design a cool website with these five simple rules



Design

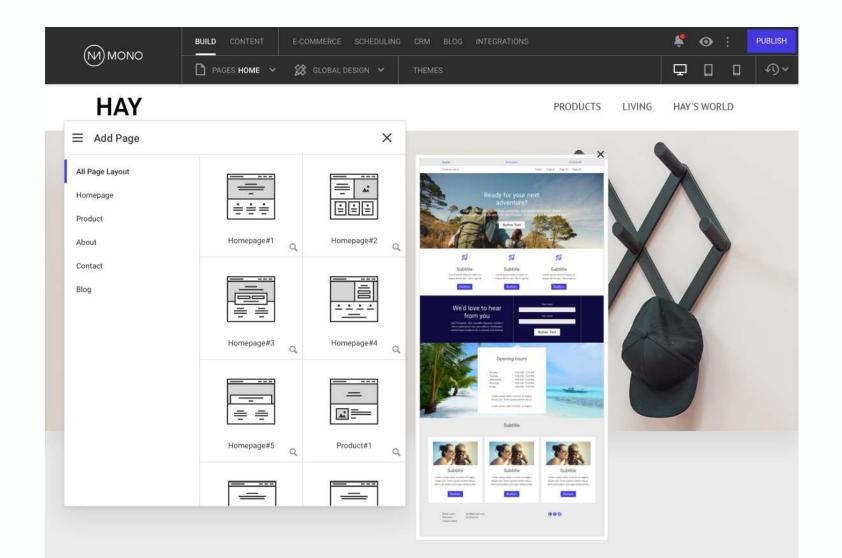
How to design a cool website with these five simple rules

NEW PAGE AND ROW DESIGNS

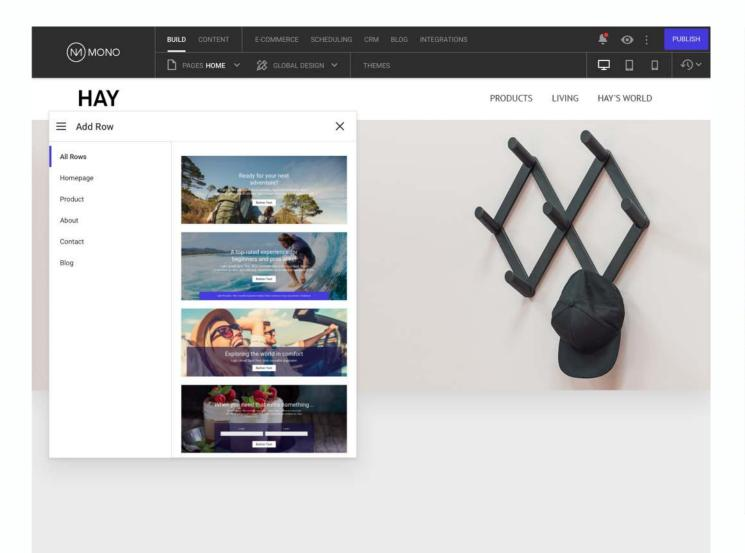
For easier website design differentiation


- Easy-to-use building blocks that are pre-optimized for viewports
- Keep a consistent design across all devices
- Inspiration for building an interesting, attractive and conversion-driven site

ADD NEWLY DESIGNED PAGES



BUILD UP A PAGE WITH THE ROW CATALOG





Q&A



REMINDER: DISCONTINUED TEMPLATES

With the release of the new Template System, older templates will be discontinued

- Templates from the *Global* templates section in RAI will be removed: Monday, October 1, 2018
- Older templates do not make full use of Mono's features and functionality
- Templates saved locally will not be affected
- Full list of affected templates can be found in Mono Academy



THANKS FOR JOINING

Keep a look out for our release notes

- NEXT PRODUCT UPDATE WEBINAR: END OF OCTOBER
- THEME: OUR UPCOMING SCHEDULING PRODUCT

THANK YOU



Line Juliussen

Marketing Project Manager

lh@monosolutions.com



Anders Dehn

Product Manager

ad@monosolutions.com